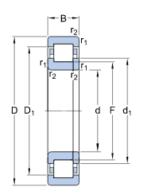




## Technical specification



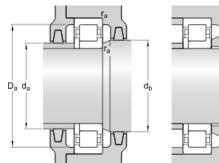
# NUP 3984 ECMA

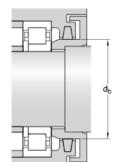
## Cylindrical roller bearings, single row

Bearing data Tolerances, Normal (metric), P6, Normal (inch), Radial internal clearance, cylindrical bore, tapered bore, Axial internal clearance, NUP, NJ + HJ Bearing interfaces Seat tolerances for standard conditions, Tolerances and resultant fit

#### DIMENSIONS

d	420 mm
D	560 mm
В	106 mm
d <sub>1</sub>	≈ 468 mm
D <sub>1</sub>	≈ 518 mm
F	455 mm
r <sub>1,2</sub>	min. 4 mm





### ABUTMENT DIMENSIONS

d <sub>a</sub>	min. 436 mm
d <sub>b</sub>	min. 472 mm
D <sub>a</sub>	max. 544 mm
r <sub>a</sub>	max. 3 mm
r <sub>a</sub>	max. 3 mm



## CALCULATION DATA

Basic dynamic load rating	С	1680 kN
Basic static load rating	C <sub>0</sub>	3650 kN
Fatigue load limit	P <sub>u</sub>	310 kN
Reference speed		950 r/min
Limiting speed		1500 r/min
Calculation factor	k <sub>r</sub>	0.15
Limiting value	е	0.3
Axial load factor	Y	0.4

### MASS

Mass bearing	79.7 kg
--------------	---------





## More information

Product details	Product details	Engineering in	n forn Eanlaigianneering ir	nformTætøken	Tools		
Designs and variants	Designs and variants	Principles of rolling	Principles of rolling	SimPro Quick	SimPro Quick		
Bearing data	Bearing data	bearing selection General bearing k nowledge Bearing selection process Bearing failure and how to prevent it	bearing selection General bearing k nowledge Bearing selection	bearingbearingselectionselectionGeneralGeneralbearing kbearing knowledgenowledgeBearingBearingselectionselection	bearing -selection General	Bearing Select	Bearing Select Engineer
Loads	Loads Tempera					Engineer ing Calcul ator	ing Calcul ator
ture	ture					LubeSele ct for SKF greases	LubeSele ct for SKF greases
Permissi ble speed	Permissi ble speed		Bearing Bearing ailure failure nd how and how b to	Heater selection	Heater selection		
Design c onsiderati ons Designati on system	Design c onsiderati ons Designati on system			tool Oil Injection Method Program Rolling bearings mounting and dism ounting i	tool Oil Injection Method Program Rolling bearings mounting and dism ounting i		
				<u>nstruc</u> tio ns	<u>nstruc</u> tio		



# Terms and conditions

By accessing and using this website / app of SKF Group, meaning AB SKF and / or any of its affiliates ("SKF"), you agree to the following terms and conditions:

#### Warranty Disclaimer and Limitation of Liability

Although every care has been taken to assure the accuracy of the information on this website / app, SKF provides this information "AS IS" and DISCLAIMS ALL WARRANTIES, EXPRESS OR IMPLIED, INCLUDING, BUT NOT LIMITED TO, IMPLIED WARRANTIES OF MERCHANTABILITY AND FITNESS FOR A PARTICULAR PURPOSE. You acknowledge that your use of this website / app is at your sole risk, that you assume full responsibility for all costs associated with use of this website / app, and that SKF shall not be liable for any direct, incidental, consequential, or indirect damages of any kind arising out of your access to, or use of the information or software made available on this website / app. Any warranties and representations in this website / app for SKF products or services that you purchase or use will be subject to the agreed upon terms and conditions in the contract for such product or service. Further, for non-SKF websites / apps that are referenced in our website / app or where a hyperlink appears, SKF makes no warranties concerning the accuracy or reliability of the information in these websites / apps and assumes no responsibility for material created or published by third parties contained therein. In addition, SKF does not warrant that this website / app or these other linked websites / apps are free from viruses or other harmful elements.

#### Copyright

Copyright in this website / app copyright of the information and software made available on this website / app rest with SKF or its licensors. All rights are reserved. All licensed material will reference the licensor that has granted SKF the right to use the material. The information and software made available on this website / app may not be reproduced, duplicated, copied, transferred, distributed, stored, modified, downloaded or otherwise exploited for any commercial use without the prior written approval of SKF. However, it may be reproduced, stored and downloaded for use by individuals without prior written approval of SKF. Under no circumstances may this information or software be supplied to third parties.

This website /app includes certain images used under license from Shutterstock, Inc.

#### Trademarks and Patents

All trademarks, brand names, and corporate logos displayed on the website / app are the property of SKF or its licensors, and may not be used in any way without prior written approval by SKF. All licensed trademarks published on this website / app reference the licensor that has granted SKF the right to use the trademark. Access to this website / app does not grant to the user any license under any patents owned by or licensed to SKF.

#### Changes

SKF reserves the right to make changes or additions to this website / app at any time.

